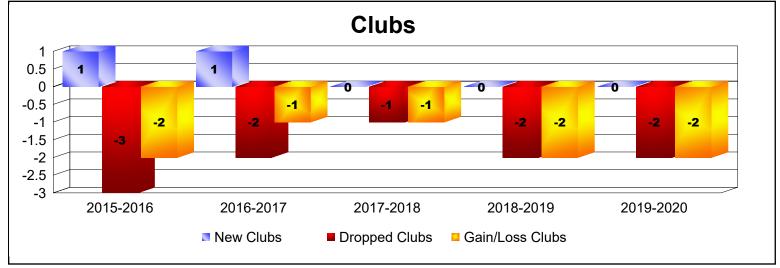
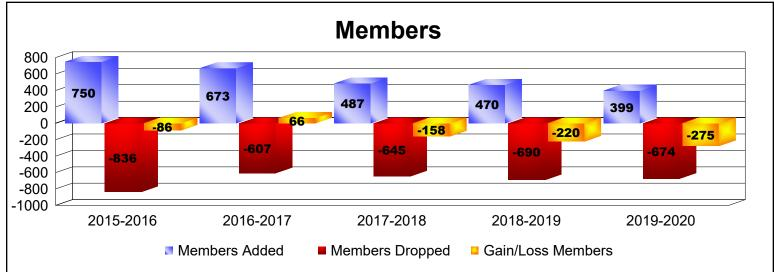
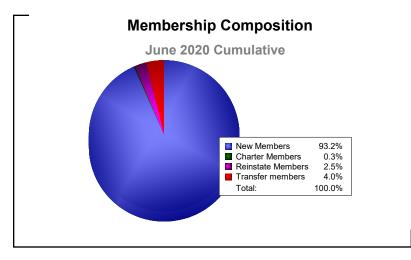
District 336 A

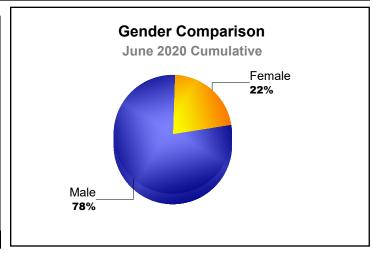
As of June 2020 Cumulative

Year	New Clubs	Dropped Clubs	Gain/ Loss Clubs	New Members	Charter Members	Reinstate Members	Transfer Members	Total Member Added	Total Members Dropped	Gain/ Loss Members
2015-2016	1	-3	-2	717	23	0	10	750	-836	-86
2016-2017	1	-2	-1	605	43	18	7	673	-607	66
2017-2018	0	-1	-1	475	0	8	4	487	-645	-158
2018-2019	0	-2	-2	436	0	10	24	470	-690	-220
2019-2020	0	-2	-2	372	1	10	16	399	-674	-275
Average	0	-2	-2	521	13	9	12	556	-690	-135









MBR0065 Page 1 of 1 7/7/2020 3:43:57AM